2100

6½-Digit USB Digital Multimeter



- High precision 6½-digit DMM for critical measurements at a 5½-digit price
- 11 measurement functions cover most commonly measured parameters
- Fully specified accuracies on all functions for ISO-compliant results
- Included PC software utilities for graphing and data sharing in both Microsoft® Word and Excel
- Rugged construction for durability in bench/portable applications
- Selectable front/rear inputs facilitate bench or rack use
- Includes all accessories, such as startup software, USB cable, power cable, and safety test lead, for lowest total cost
- · CE compliant and UL listed
- TMC compliant USB 2.0 interface for use with SCPI test programs

The Model 2100 USB Digital Multimeter is the newest member of Keithley's family of high performance DMMs. Its high accuracy (38ppm), 6½-digit resolution is ideal for critical measurements. The Model 2100 features 11 measurement functions and 8 math functions to easily accommodate the most commonly measured parameters. All accessories, such as USB cable, probes, and software, are included with the Model 2100. With its unique combination of high precision and low total cost of ownership, the Model 2100 is an unbeatable value for R&D engineers, test engineers, scientists, and students making basic precision measurements on the bench and in system applications.

High Precision, Low Cost

The Model 2100 provides stability, accuracy, and speed at a very low cost. It has 0.0038% 1-year

basic DC voltage accuracy on the 10V range and 0.013% 1-year basic resistance accuracy on the $10k\Omega$ range. At $6\frac{1}{2}$ digits, the Model 2100 delivers 50 triggered rdgs/s via the USB remote interface. At the fast $4\frac{1}{2}$ digit setting, it reads over 2000 rdgs/s into its 2000 reading internal buffer.

The Model 2100 provides a wide number of measurement ranges and functions:

- DC voltage: 0.1V, 1V, 10V, 100V, and 1000V
- AC voltage: 0.1V, 1V, 10V, 100V, and 750V
- DC current: 10mA, 100mA, 1A, and 3A
- AC current: 1A and 3A
- Two- and four-wire resistance: 100Ω , $1k\Omega$, $10k\Omega$, $100k\Omega$, $1M\Omega$, $10M\Omega$, and $100M\Omega$
- Frequency: From 3Hz to 300kHz
- Period measurement
- · Diode measurement
- Programmable A-D converter and filter settings for signal to noise optimization

Additionally, eight mathematical operations can be performed on measurement readings: RATIO, %, Min/Max, NULL, Limits, mX+b, dB, and dBm testing. Microsoft Office, Word, and Excel add-in tools allow remote storage and recall of the measured values from these applications. A graphing utility enables charting of measurements versus time for trending and noise observations.

The TMC compliant USB remote interface enables control from a PC for consistent test/calibration procedure execution and easy re-use of existing SCPI programs, including Agilent Model 34401A command emulation.

Simple to Use

The Model 2100 can be setup quickly and is very easy to use. It has a high contrast front panel and keypad that are intuitive and user-friendly. An easy to read 5×7 dot matrix, vacuum fluorescent display (VFD) offers three-color annunciators so users can easily distinguish each function symbol by its color.

Strength and Versatility

With its rugged construction and rubber bumpers, the Model 2100 has the durability to withstand bench, portable, or stacking applications. A sturdy carrying handle facilitates transportability.





2100

Ordering Information

2100/100 6½-digit USB Digital Multimeter (100V)

2100/120 6½-digit USB Digital <u>Multi</u>meter (120V)

2100/220 6½-digit USB Digital Multimeter (220V)

2100/230-240

6½-digit USB Digital Multimeter (230-240V)

Accessories Supplied

Instruction manual on CD, Specifications, LabVIEW* Driver, Keithley I/O Layer, USB Cable, Power Cable, Safety Test Leads, KI-Tool, and KI-Link Add-in (Both Microsoft Word and Excel versions)

ACCESSORIES AVAILABLE

RACK MOUNT KITS

4299-3 Single Rack Mount Kit 4299-4 Dual Rack Mount Kit

8605 High Performance Modular Test Leads 8606 High Performance Modular Probe Kit

SERVICES AVAILABLE

2100/120-3Y-EW 1 Year Factory Warranty extended to 3 years from date of shipment

C/2100/120-3Y-DATA

3 (Z540-1 compliant) Calibrations within 3 years of purchase for Model 2100/120*

C/2100/120-3Y-ISO

3 (ISO-17025 accredited) Calibrations within 3 years of purchase for Model 2100/120*

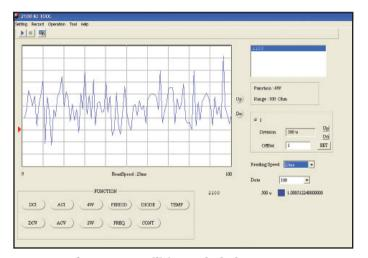
*Not available in all countries

6½-Digit USB Digital Multimeter

Applications

The Model 2100 USB Digital Multimeter is ideal for applications in: electronic device, circuit, module, and product testing; low cost production testing of electrical and electronic components, sub-assemblies, and end products; and student lab assignments. Typical applications include:

- Test Engineers: Manual and semi-automatic electrical functional test
- Development Engineers: Electrical/electronic circuit and product validation
- Service/Calibration Technicians: Electronic product repair and calibration
- · Research Scientists: Electrical and physics experiments testing
- Engineering Students: Electronic device and circuits experiment testing



Startup Software, PC Utilities Included

The KI-Tool application provides charting and graphing capabilities without programming to simplify setup, checkout, and basic measurement applications requiring graphical data representation. Scale, offset, and level can be adjusted to fine tune images for visual evaluation of signal and noise elements over time. It also includes tabular data and SCPI command prompt windows for maximum flexibility. Data sets can also be saved to disk files.

The Microsoft Excel Add-In utility is also included and provides quick data import into a standard Microsoft Excel spreadsheet, including selectable graphing, instrument settings, and number of data points collected. Data can then be analyzed through standard or optional Microsoft Excel functions, including graphical, statistical, and trend charting. A version supporting Microsoft Word is also included for direct data import into reports.



6½-Digit USB Digital Multimeter

Specifications

DC CHARACTERISTICS: Accuracy \pm (% of reading \pm % of range)

Function	Range	Resolution	Input Resistance	1 Year, 23°C ±5°C
	100.0000 mV	0.1 μV	>10 GΩ	0.0055 + 0.0040
	1.000000 V	$1.0~\mu V$	>10 GΩ	0.0045 + 0.0008
DC Voltage	10.00000 V	10 μV	>10 GΩ	0.0038 + 0.0006
	100.0000 V	$100 \mu V$	10 ΜΩ	0.0050 + 0.0007
	1000.000 V	1 mV	10 MΩ	0.0055 + 0.0010

Function	Range	Resolution	Shunt Resistance	1 Year, 23°C ±5°C
DCI (DC Current)	10.00000 mA	10 nA	5.1 Ω	0.055 + 0.025
	100.0000 mA	100 nA	5.1 Ω	0.055 + 0.006
	1.000000 A	$1\mu\mathrm{A}$	0.1 Ω	0.120 + 0.015
	3.00000 A	$10 \mu\text{A}$	0.1 Ω	0.150 + 0.025

Function	Range	Resolution	Test Current	1 Year, 23°C ±5°C
	100.0000 Ω	100 μΩ	1 mA	0.015 + 0.005
	1.000000 $k\Omega$	1 mΩ	1 mA	0.015 + 0.002
	$10.00000~k\Omega$	$10~\text{m}\Omega$	$100~\mu A$	0.013 + 0.002
Resistance ²	100.0000 kΩ	$100~\text{m}\Omega$	10 μΑ	0.015 + 0.002
	$1.000000~\text{M}\Omega$	1 Ω	5 μΑ	0.017 + 0.002
	$10.00000~{\rm M}\Omega$	10 Ω	500 nA	0.045 + 0.002
	$100.0000~\text{M}\Omega$	100 Ω	500 nA 10 MΩ	1.00 + 0.020
Diode Test	1.0000 V	10 μV	1 mA	0.040 + 0.020
Continuity	1000.00 Ω	10 mΩ	1 mA	0.024 + 0.030

DC NOTES

- 1. Specifications valid after two hour warm-up.
- a. ADC set for continuous trigger operation.
 b. Input bias current <30pA at 25°C.
- c. Input protection 1000V all ranges (2W input).
 d. Measurement rate set to 1 PLC.
- $2. \ \ Specifications for 4W ohms mode. For 2W ohms, use zero null or subtract lead resistance from displayed reading.$
- a. Maximum lead resistance 10% of range per lead for 100Ω and $1k\Omega$ ranges; add $1k\Omega$ per lead for all other ranges.

MEASUREMENT NOISE REJECTION DC (60Hz/50Hz)

Rate	Digits	CMRR ¹	NMRR ²	
10PLC	61/2	140 dB	60 dB	
1PLC	51/2	140 dB	60 dB	

- 1. For $1k\Omega$ unbalance in LO lead.
- 2. For line frequency ±0.1%.

TEMPERATURE (RTD)

	. ,	4-Wire Accuracy ¹ ,
Range	Resolution	1 Year
−100°C to +100°C	0.001°C	±0.1°C
−200°C to +630°C	0.001°C	±0.2°C

RTD TYPE: 100Ω platinum (PT100), D100, F100, PT385, or PT3916.

MAXIMUM LEAD RESISTANCE (each lead): 12Ω (to achieve rated accuracy).

SENSOR CURRENT: 1mA (pulsed).

1. Excluding probe errors. 23°C ± 5 °C.



6½-Digit USB Digital Multimeter

AC CHARACTERISTICS: Accuracy¹ ±(% of reading + % of range)

Function	Range	Frequency (Hz)	1 Year (% of reading) 23°C ±5°C
_		3-5	0.10
Frequency and Period	$100\ mV$ to $750\ V^2$	5-40	0.05
and renou		40-300k	0.01

Function	Range	Resolution	Frequency (Hz)	1 Year (23°C ±5°C)
			3-5	1.15 + 0.05
			5 – 10	0.45 + 0.05
	100 0000W	0.1. W	10 – 20k	0.08 + 0.05
	100.0000 mV	$0.1 \mu\text{V}$	20k - 50k	0.15 + 0.06
			50k – 100k	0.70 + 0.09
ACV			100k - 300k	4.25 + 0.60
(AC TRMS Voltage)	1.000000 V		3 – 5	1.10 + 0.04
vonuge			5 – 10	0.4 + 0.04
		to	10 – 20k	0.08 + 0.04
	to 750.000 V ²		20k - 50k	0.14 + 0.06
	750.000 1		50k – 100k	0.70 ± 0.08
			100k - 300k	4.35 + 0.50
			3 – 5	1.10 + 0.05
	1.000000 A	1μ A	5 – 10	0.40 + 0.05
ACI (AC TRMS Current)			10 – 5k	0.15 + 0.05
			3 – 5	1.25 + 0.07
	$3.000000 \mathrm{A}$ $10 \mu \mathrm{A}$	$10~\mu\mathrm{A}$	5 – 10	0.45 + 0.07
			10 – 5k	0.20 + 0.07

GENERAL

AC CMRR: 70dB (for 1kΩ unbalance LO lead).

POWER SUPPLY: 120V/220V/240V.

POWER LINE FREQUENCY: 50/60Hz auto detected.

POWER CONSUMPTION: 25VA max.

DIGITAL I/O INTERFACE: USB-compatible Type B connection.

ENVIRONMENT: For indoor use only.

OPERATING TEMPERATURE: 5° to 40°C.

OPERATING HUMIDITY: Maximum relative humidity 80% for temperature up to 31°C, decreasing linearly to 50% relative humidity at 40°C.

STORAGE TEMPERATURE: -25° to 65°C.

OPERATING ALTITUDE: Up to 2000m above sea level.

BENCH DIMENSIONS (with handles and feet): 112mm high \times 256mm wide \times 375mm deep (4.4 in. \times 10.1 in. \times 14.75 in.).

WEIGHT: 4.1kg (9 lbs.).

SAFETY: Conforms to European Union Directive 73/23/ECC, EN61010-1, UL61010-1:2004.

EMC: Conforms to European Union Directive 89/336/EEC, EN61326-1.

WARRANTY: One year.

AC NOTES

- 1. Specifications valid for two hour warm-up at 6½ digits.
 - a. Slow AC filter (3Hz bandwidth).
- b. Pure sine wave input greater than 5% of range.
- 2. 750VAC range is limited to 100kHz.




Model 2100 rear panel

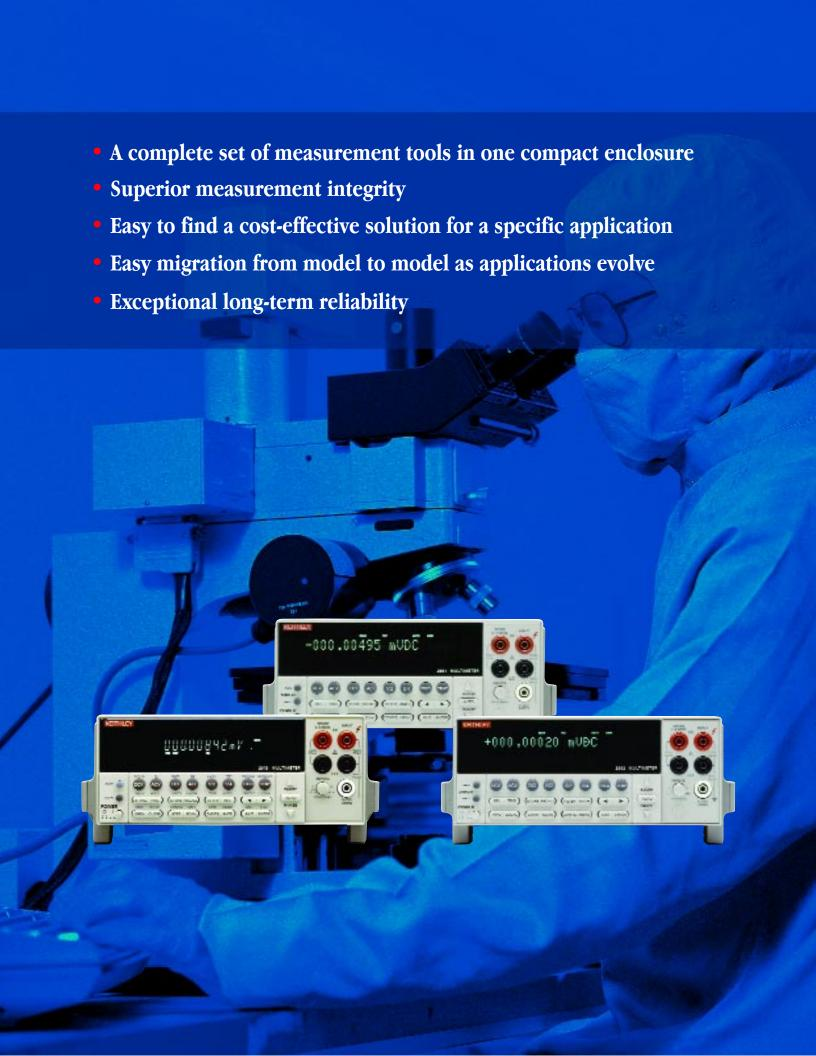
1.888.KEITHLEY (U.S. only)



Precision, multi-purpose solutions for evolving test needs

Series 2000 High Performance Digital Multimeters





Meet our high performance family

Each Series 2000 Digital Multimeter offers a unique combination of measurement capabilities that make them ideal for high speed production testing. Their half-rack design fits easily into just about any test rack or benchtop. With maximum resolutions from $6\frac{1}{2}$ to $8\frac{1}{2}$ digits and a variety of built-in capabilities, there's sure to be a Series 2000 DMM that matches your application.

Go to work with the right tools

Series 2000 multimeters are essentials for anyone's basic electrical toolbox because they combine all the measurement capabilities needed for electronic device and sub-system measurements, operational circuit measurements, and electronic product development and validation for bench and in ATE applications.

Be confident of your measurement integrity

All Series 2000 DMMs are based on the same high speed, low noise 28-bit A/D converter technology for superior measurement precision, sensitivity, and traceability. The Models 2001 and 2002 incorporate five distinct processors for tighter A/D control, higher accuracy, more precise triggering, higher throughput, and support for a variety of advanced capabilities.

Get high value plus high performance

A wide range of price and performance options are available, so it's easy to find a cost-effective match for your application. Whether you need the speed and economy of the basic Model 2000, the ultra-high precision of the Model 2002, or something in between, there's a Series 2000 DMM that's right for the job. All Series 2000 models are capable of reading rates of up to 2000 readings/sec (at 4½ digits).


Migrate your applications easily from instrument to instrument

The common SCPI programming and software architecture simplifies migrating applications to more capable instruments as new test needs arise or when substituting a Keithley DMM for a meter from another manufacturer.

Handle tomorrow's test challenges with today's test solution


Series 2000 DMMs have earned a reputation for exceptional long-term performance and reliability. Each one is backed with a standard three-year warranty. Built-in measurement, signal conditioning, switching, and data communications functions give you the flexibility to repurpose your instrument readily as your test needs change over time.

A broad range of built-in functions



Application: Low level resistance testing

The Model 2010 is made for low resistance applications like testing the reliability of electrical connectors. With a measurement range of $1\mu\Omega$ to $120M\Omega$, it ensures more precise low level readings. Device self-heating is minimized when testing low ohms components, because resistance measurements can be made with source current as low as 100μ A. The Model 2010's dry circuit test mode clamps the open circuit voltage at 20mV to prevent punctures in any oxides or films that may have formed on contacts and connectors, so the measurement derived reflects the "in use" resistance. An offset compensated ohms function eliminates error-causing thermal effects from cabling and connections.



IEEE-488 bus simplifies controlling a wide range of GPIB instruments

Trigger Link for fast, precise, repeatable triggering of multiple instruments

Built-in scanner mainframe accepts optional switching cards for multi-point testing

Visit **www.keithley.com** to download a wide range of application notes, articles, data sheets, and specifications on Series 2000 DMMs.

Application: Power supply monitoring



The Model 2001's multiple display capability makes it easy to gather several pieces of information simultaneously from different aspects of a single signal. One of these displays is ideal for power supply monitoring because it shows the DC voltage of the supply's output, the AC noise level, and the frequency of that noise all at once, which simplifies tracking down the source of the noise and correcting it.

Individualized solutions for specific application needs

Model 2000: Get high accuracy without a high price tag

The 6½-digit Model 2000 has unique capabilities that simplify building and upgrading automated production test systems. For example, the built-in limit testing function can be used to sort or grade components or assemblies. It also offers a full resolution reading rate (50 rdg/s) that's nearly ten times faster than any other meter in its class and a maximum speed of 2000 rdgs/s. Built-in math functions let you make a variety of calculations on the acquired data without a computer controller.



Model 2010: Resolve low level signals quickly and accurately

With a noise floor of just 100nV RMS, the 7½-digit Model 2010 is designed for high accuracy millivolt- and microvolt-level measurements. It also wraps up all the functions needed for characterizing the resistance, linearity, or isolation of contacts, connectors, switches, or relays in a single instrument. With built-in capabilities like a low power ohms mode, dry circuit testing, offset-compensated ohms, and a 10Ω range, the Model 2010 DMM is ideal for developing, validating, or production testing sensors, transducers, A/D and D/A converters, regulators, references, connectors, switches and relays. It's equally appropriate for end-of-life contact testing per ASTM B539-90.



Model 2001: Advanced features you never thought a DMM could offer

The Model 2001 couples exceptional accuracy (0.0018% basic), resolution, and sensitivity with measurement and mathematical capabilities rarely found in DMMs. Its internal peak detector can catch $1\mu s$ spikes, such as power supply spikes and transients, AC line power surges, and short-duration dropouts on components, as well as up to 1MHz for repetitive signals. With the Model 2001, it's easy to measure AC peak value, average, and true rms directly to characterize the signal thoroughly.



Application: Precision resistor testing



The Model 2002's unique one-phase four-wire ohms measurement capability makes it a good solution for high speed production testing of precision resistors. Two high and two low limits can be tied to the status of any of four protected digital outputs, so the Model 2002 can sort or grade the resistors automatically after testing. For QA tests on small samples, the front panel bar graph display makes it easy to determine the tolerances of individual resistors.

Model 2002: Truly usable 8½-digit resolution

The Model 2002 offers the same advanced features and functions as the Model 2001, then adds an extra decade of resolution and broader DC voltage, temperature, and resistance ranges. The Model 2002's performance is specified for a $\pm 5^{\circ}$ C environment, not a $\pm 1^{\circ}$ C environment, and no daily recalibration is required to stay in spec, so it's ideal for high accuracy production test applications. An "open lead" detection function helps identify problems that could lead the system to pass components that should have failed a test. Built-in digital I/O capabilities and a pass/fail testing function simplify connecting it to a variety of handlers for fast, efficient device binning and sorting.



Models 2015 and 2016: Audio analysis plus full-featured DMMs

Each of these specialized instruments combines audio band quality measurements and analysis with a full-function 6½-digit DMM for production testing of audio devices and sub-systems. The Models 2016 and 2016-P provide twice the sine wave generator output of the Models 2015 and 2015-P for applications that require test signals greater than 8Vrms. The Models 2015-P and 2016-P offer additional processing capacity for frequency spectrum analysis. All four models can measure Total Harmonic Distortion (THD) over the complete 20Hz to 20kHz audio band, as well as compute THD+Noise and Signal-to-Noise plus Distortion (SINAD). These capabilities are critical



for applications such as assessing non-linear distortion in components, devices, and systems. Five industry-standard bandpass filters are provided for shaping the input signal for audio and telecommunication applications. Refer to the Selector Guide on pages 10-11 for specification information.

Refer to the Selector Guide on pages 10-11 to compare the capabilities of different models.

Application: THD analysis and frequency response The Model 2015, 2015-P, 2016,

The Model 2015, 2016-P, 2016, and 2016-P can provide both time domain and frequency domain measurements in a single test protocol. Keithley can help you configure a system for testing telecommunication devices, such as mobile phones. These instruments can perform a frequency domain analysis of the Total Harmonic Distortion (THD) and the first three harmonics as a function of frequency, as well as a time domain analysis of microphone circuit output voltage as a function of frequency.



Building blocks for a comprehensive system solution

Plug-in scanner cards

To create test and measurement systems with up to ten measurement points quickly and economically, choose from three plug-in scanner cards designed specifically for several Series 2000 DMMs. Just slide one of these cards into the option slot on the meter's back panel and you'll combine scanning and measurement capabilities in a single instrument.

The Model 2000-SCAN 10-Channel Scanner Card is designed for use with Model 2000, 2010, 2001, and 2002 DMMs. It supports multiplexing one of ten two-pole or one of five four-pole signals into the DMM and/or any combination of two- or four-pole signals.

The Model 2001-SCAN Scanner Card is a high speed multiplexing scanner card developed for the Model 2000, 2010, 2001, and 2002 DMMs. This card transforms your meter into a high accuracy, high speed ten-channel datalogger for a variety of mixed-signal applications. Two high speed solid-state channels on the card allow calculating ratio and delta when it's installed in the Model 2001, 2002, or 2010.

When used with a Model 2000, 2001, 2002, or 2010 DMM, the **Model 2001-TCSCAN Thermocouple Scanner Card** provides up to nine channels of cold-junction compensated temperature measurements and/or voltage, resistance, and frequency measurements. When the card is installed in the Model 2001 or 2002, the DMM will linearize type J, K, E, R, S, B, and T thermocouples automatically. When used with the Model 2001, 2002, or 2010, it allows measuring temperature directly using two- or four-wire RTDs.

Extended range and sensitivity

The Model 1801 Nanovolt Pre-Amp extends the range and sensitivity of Model 2001 and 2002 DMMs by amplifying extremely low-level signals. It combines a variety of measurement functions, including DCV, ACV rms, four-wire ohms, frequency, and temperature. A nine-foot cable links the pre-amp unit to a power supply card, which installs in the DMM's back panel option slot. This remote architecture isolates the Model 1801's sensitive "chopper-type" amplification circuitry, so the unit can be located close to the test setup to keep test leads short, reducing interference.



Need greater switching capacity?

Choosing the right switching solution is often crucial to ensuring high measurement integrity and productivity in production testing. Keithley's Applications Engineers can help you determine the most appropriate configuration for your application.

If your application requires more than ten channels of switching capacity, consider Keithley's **Series 2700 Integra multimeter/data acquisition/switching systems**. The 80-channel Model 2700 and Model 2701 mainframes offer the industry's lowest per-channel installed cost in high performance data acquisition and control packages. A built-in Ethernet interface in the Model 2701 makes it the best choice for distributed applications. With five module slots, the Model 2750 simplifies configuring solutions for applications with hundreds of channels. A choice of 12 plug-in modules makes Integra systems almost infinitely adaptable.

Series 7000 switching solutions complement Series 2000 DMMs when building multi-point test systems. The 80-channel Model 7001 High Density Switch System will accept a wide variety of switching cards for signals up to 2GHz. Similarly, the Model 7002 Switch Mainframe will support up to 400 channels or crosspoints, with a unique interactive channel status display. Both mainframes are compatible with Keithley's line of more than 40 Series 7000 Switching Cards.

The two-slot **Model 7002-HD Switch Mainframe** combines
the channel density of the Model 7002
with the half-rack footprint of the Model 7001.
Two new high density switch cards
mainframe let you create a system with up
to 384 matrix crosspoints or 320
multiplexer channels.



Choose the Series 2000 DMM that matches your application

Models		2000	2010
	Digits	6½	7½
	Expansion Channels	10	10
DC Volts	Sensitivity	100 nV	10 nV
201011	Maximum Reading	1000 V	1000 V
	Basic Accuracy	0.002%	0.0018%
	Ratio	5135=11	•
	DC Peak Spikes		
AC Volts (TRMS)	Sensitivity	100 nV	100 nV
, , , , , , , , , , , , , , , , , , ,	Maximum Reading	750 V	750 V
	Basic Accuracy	0.05%	0.05%
	Bandwidth	3 Hz-300 kHz	3 Hz-300 kHz
	dB, dBm	•	•
	Frequency, Period		•
	Peak/Avg/RMS		
	AC, AC+DC		
	THD, Harmonics		
	4V Sine Source		
	9V Sine Source		
Ohms (2/4 Wire)	Sensitivity	100 μΩ	1 μΩ
, ,	Maximum Reading	120 MΩ	120 MΩ
	Basic Accuracy	0.008	0.0032%
	Continuity Test	•	•
	Diode Test	•	•
	Offset Compensation		•
	Dry Circuit		•
	Constant Current	•	•
	Open Source Detection		
DC Amps	Sensitivity	10 nA	10 nA
	Range Span	10 mA- 3A	10 mA-3 A
	Basic Accuracy	0.03%%	0.03%
	In Circuit Current		
AC Amps (TRMS)	Sensitivity	1 μΑ	1 μΑ
•	Range Span	1 A-3 A	1 A- 3A
	Basic Accuracy	0.1%	0.1%
	Bandwidth	3 Hz-5 kHz	3 Hz-5 kHz
General Features	Interface	GPIB, RS-232	GPIB, RS-232
	Reading Hold	•	•
	Digital I/O		
	Reading Memory	1024 rdgs	1024 rdgs
	Maximum Speed	2000 rdgs	2000 rdgs
	Temperature Meas.	T/C	TC, RTD
	Language Emulation	8840/42, 196/199	196, 199
	Memory Options	_	_
	,		
		2000-SCAN	2000-SCAN
	Compatible Scanner Cards	2001-SCAN	2001-TCSCAN
	<u> </u>	2001-TCSCAN	

Visit **www.keithley.com** or call your local office for more information on our other switching solutions (p. 9).

2001	2002	2015, 2015-P	2016, 2016-P
7 ½	8½	6½	6½
10	10		
10 nV	10 nV	100 nV	100 nV
1100 V	1100 V	1000 V	1000 V
0.0018%	0.0006%	0.002%	0.002%
Option	Option		
100 nV	100 nV	100 nV	100 nV
775 V (1100 V pk)	775 V (1100 V pk)	750 V	750 V
0.03%	0.02%	0.05%	0.05%
1 Hz-2 MHz	1 Hz-2 MHz	3 Hz-300 kHz	3 Hz-300 kHz
•	•	•	•
•	•	•	•
•	•		
•	•		
		•	•
		• (2015-P)	• (2016-P)
		•	•
1 μΩ	100 nΩ	100 μΩ	100 μΩ
1 GΩ	1 GΩ	120ΜΩ	120ΜΩ
0.0032%	0.0007%	0.008%	0.008%
0.0002 //0	0.000, 10	0.000 /0	0.000 //
		•	•
•	•	•	•
•	•	•	•
	•		
10 pA	10 pA	10 nA	10 nA
200 µA-2 A	200 μA-2 A	10 mA-3 A	10 mA-3 A
0.03%	0.027%	0.03%	0.03%
•	•	0.00 /0	3.55 /5
100 pA	100 pA	1 μΑ	1 μΑ
200 μA-2 A	200 µA-2 A	1 A-3 A	1 A-3 A
0.1%	0.1%	0.1%	0.1%
20 Hz-100 kHz	20 Hz-100 kHz	3 Hz-5 kHz	3 Hz-5 kHz
GPIB	GPIB	GPIB, RS-232	GPIB, RS-232
<u> </u>	55	•	•
•	•	2 in/5 out (TTL)	2 in/5 out (TTL)
Opt. to 30,000	Opt. to 30,000	1024 rdgs	1024 rdgs
2000 rdgs	2000 rdgs	2000 rdgs	2000 rdgs
T/C, RTD	T/C, RTD	T/C	T/C
., -,=	HP 3458	-, -	-, -
MEM1: 32K	MEM1: 32K	_	_
MEM2:128K	MEM2: 128		
2000-SCAN	2000-SCAN	_	_
2001-SCAN	2001-SCAN		
2001-TCSCAN	2001-TCSCAN		
20011000111	2001 1000/114	1	

Free Keithley Handbooks

New edition of Low Level Measurements Handbook

Want a fast refresher on test and measurement or data acquisition techniques? Just ask for a free copy of one of Keithley's popular handbooks on low level measurements, switching, and data acquisition and control. We've just published the 6th Edition of our industry-standard *Low Level Measurements Handbook*, completely updated with the newest instrumentation and techniques. To request your copy of any of our handbooks, call your local sales engineer or visit our website at www.keithley.com.

Check something out of our library

We invite you to visit www.keithlev.com to download materials from our library of free literature, including articles, application notes, white papers, online demonstrations, and webcast seminars. For more information on the Integra product family (p. 9), download a copy of "The right choice for high performance and flexability" from www.keithley.com or request a printed copy.

Need somebody to talk to?

There's a Keithley applications engineer ready with advice on configuring your test and measurement system. Call us toll free at 1-888-KEITHLEY (534-8453) (US only) or call your local



Keithley sales office and ask to speak with one of our low level instrumentation specialists.

Specifications are subject to change without notice. All Keithley trademarks and trade names are the property of Keithley Instruments, Inc. All other trademarks and trade names are the property of their respective companies.



GREATER MEASURE OF CONFIDENCE

Keithley Instruments, Inc.

Corporate Headquarters • 28775 Aurora Road • Cleveland, Ohio 44139 • 440-248-0400 • Fax: 440-248-6168 • 1-888-KEITHLEY (534-8453) • www.keithley.com

Belgium: Sint-Pieters-Leeuw • 02-363 00 40 • Fax: 02-363 00 64 • www.keithley.nl China: Beijing • 8610-82251886 • Fax: 8610-82251892 • www.keithley.com.cn Finland: Helsinki • 09-5306-6560 • Fax: 09-5306-6565 • www.keithley.com France: Palaiseau Cédex • 01-64 53 20 20 • Fax: 01-60 11 77 26 • www.keithley.fr **Germany:** Germering • 089/84 93 07-40 • Fax: 089/84 93 07-34 • www.keithley.de Great Britain: Theale • 0118 929 7500 • Fax: 0118 929 7519 • www.keithley.co.uk India: Bangalore • 080 212 8027 • Fax : 080 212 8005 • www.keithley.com

Italy: Milano • 02-48 39 16 01 • Fax: 02-48 30 22 74 • www.keithley.it **Japan:** Tokyo • 81-3-5733-7555 • Fax: 81-3-5733-7556 • www.keithlev.jp Korea: Seoul • 82-2-574-7778 • Fax: 82-2-574-7838 • www.keithley.com Netherlands: Gorinchem • 0183-635333 • Fax: 0183-630821 • www.keithlev.nl **Singapore:** Singapore • 65-6747-9077 • Fax: 65-6747-2991 • www.keithley.com Sweden: Solna • 08-509 04 600 • Fax: 08-655 26 10 • www.keithley.com Taiwan: Hsinchu • 886-3-572-9077 • Fax: 886-3-572-9031 • www.keithley.com.tw